

Brazed heat exchanger

# About Us

HFM is a global brand of plate heat exchangers and fluid handling equipment supply nowadays. It is rooted in China, and now the brand network spans from Asia, Oceania, Africa, Europe to North America and South America.

We hope this manual could help you to comprehend these equipment and solve problems. Yet, if there are some parts you can not understand or anything beyond this manual, you are welcome to reach us through the methods below.



# Regular BPHE

## Why Choose HFM:


Professional design solution in years experience of various application, pursuing the high efficiency delivered.

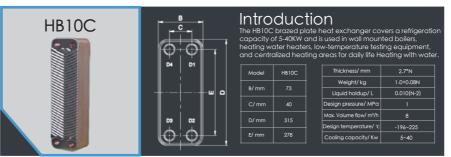
Service minded in handling customer requests.


Tailored and standardized supporting product range.

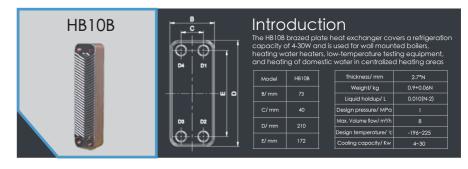


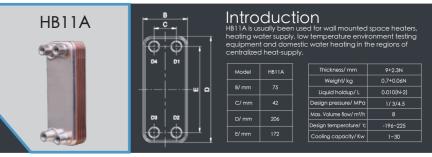
HFM HQ series brazed units are usingcopper for brazing to eliminate the gaskets, these compact heat exchangers are perfect for small or packaged application.








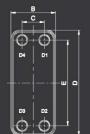






# Regular BPHE

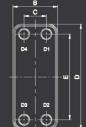




# Introduction |

| Model     | HB12A                  | Thickness/ mm          |    |
|-----------|------------------------|------------------------|----|
|           |                        | Weight/kg              |    |
| B/ mm     | 106                    | Liquid holdup/ L       | 0. |
| C/ mm     |                        | Design pressure/ MPa   |    |
| D/ mm 305 | Max. Volume flow/ m³/h |                        |    |
| D/ IIIII  | 303                    | Design temperature/ °C | -1 |
| E/ mm     | 250                    | Cooling capacity/ Kw   |    |
|           |                        |                        |    |



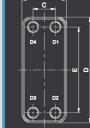


## Introduction

heating water supply, low temperature environment testing equipment and domestic water heating in the regions of

| .ci ili diizco | a near supp            | , , , , , , , , , , , , , , , , , , , |             |
|----------------|------------------------|---------------------------------------|-------------|
| Model          | HB13A                  | Thickness/ mm                         | 9+2.3N      |
| B/ mm 127      |                        | Weight/kg                             | 2.2+0.16N   |
|                |                        | Liquid holdup/ L                      | 0.032*(N-2) |
| C/ mm          |                        | Design pressure/ MPa                  | 3/4.5       |
| D/ mm 307      | Max. Volume flow/ m³/h | 18                                    |             |
|                | 307                    | Design temperature/ °C                | -196~225    |
| E/ mm          | 250                    | Cooling capacity/ Kw                  | 4~25        |
|                |                        |                                       |             |



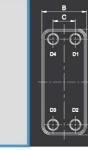


#### Introduction

HB10A is usually been used for wall mounted space heaters, heating water supply, low temperature environment testing equipment and domestic water heating in the regions of


| Model HB10A | Thickness/ mm    | 9+2.7N                 |           |
|-------------|------------------|------------------------|-----------|
|             |                  | Weight/kg              | 7.8+0.36N |
| B/ mm 184   | Liquid holdup/ L | 0.105*(N-2)            |           |
| C/ mm       |                  | Design pressure/ MPa   | 3/4.5     |
| D/mm        | 612              | Max. Volume flow/ m³/h |           |
|             | 612              | Design temperature/ °C | -196~225  |
| E/ mm       |                  | Cooling capacity/ Kw   | 30~200    |
|             |                  |                        |           |





| В<br>С<br>В В                |      | HB12B is us<br>heating wo<br>equipmen | duct<br>ually been of<br>ater supply,<br>t and dome<br>d heat-supp | use<br>lov<br>esti |
|------------------------------|------|---------------------------------------|--|--------------------|
|                              |      | Model                                 | HB12B  |                    |
|                              | _w a | B/ mm                                 | 106  |                    |
| i                            |      | C/ mm                                 | 50   |                    |
| D3   D2                      |      | D/ mm                                 | 525  |                    |
| $\Theta \mid \Theta \rangle$ |      | E/ mm                                 | 466  |                    |
|                              |      |                                       |  |                    |


| -  -  -  -  -  -  -  -  -  -  -  -  - | · ·                | 1   |        |
|---------------------------------------|--------------------|-----|--------|
| DA DA                                 | О<br>Б1            |     | †<br>• |
| <b> </b> -                            |                    | ш а |        |
| DS (                                  | D2<br>  <b>(</b> ) |     |        |



| )<br>D1 |    | . | equipmen<br>centralized | t and do |
|---------|----|---|-------------------------|----------|
|         |    |   | Model                   | HB13B    |
|         | _w | ۵ | B/ mm                   |          |
|         |    |   | C/ mm                   |          |
| D2      |    |   | D/ mm                   | 470      |
|         | F  |   | E/ mm                   | 526      |
|         |    |   |                         |          |
|         |    |   |                         |          |

| Model | HB13B | Thickness/ mm       |
|-------|-------|---------------------|
|       |       | Weight/kg           |
| B/ mm | 119   | Liquid holdup/      |
| C/ mm |       | Design pressure/ N  |
| 0/ mm | 470   | Max. Volume flow/ m |
| D/ mm | 4/0   | Design temperature  |
| E/ mm | 526   | Cooling capacity/   |





| heating wo | ater supply, lo | sed for wall mounted spow<br>temperature envirous<br>tic water heating in the<br>r. | nment testing |
|------------|-----------------|---|---------------|
| Mandal     | 110150          | Thickness/ mm   | 9+2.3N        |

Weight/kg

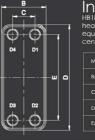
0.047(N-2)

0.051\*(N-2)


| HB15B | Thickness/ mm          | 9+2.3N      |
|-------|------------------------|-------------|
|       | Weight/kg              | 7.2+0.52N   |
| 247   | Liquid holdup/ L       | 0.196*(N-2) |
|       | Design pressure/ MPa   | 3/4.5       |
| 528   | Max. Volume flow/ m³/h | 42          |
| 326   | Design temperature/ °C | -196~225    |
| 456   | Cooling capacity/ Kw   | 30~200      |

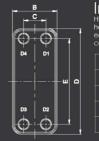
# Regular BPHE

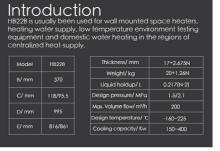













Introduction

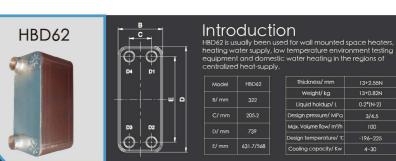
heating water supply, low temperature environment testing equipment and domestic water heating in the regions of



HB22A



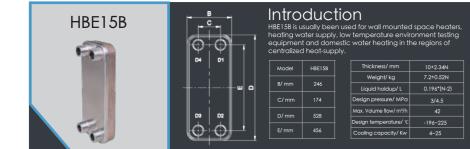





| HBD62 | B<br>C<br>D<br>D | HBD62 is usua<br>heating wate | luction  ully been used for waler supply, low temper and domestic water heat-supply. |
|-------|------------------|-------------------------------|--|
|       |                  | Model                         | HBD62 Thicks   |
| 100   |                  |                               | Wei  |
|       |                  | B/ mm                         | 322 Liquid   |
|       |                  | C/ mm                         | 205.2 Design pr  |
| 1000  | D3 D2            | D/mm                          | 739 Max. Volu  |
|       |                  |                               | Design ter   |
|       |                  | E/mm 6                        | 31.7/568 Cooling of  |
|       |                  |                               |  |

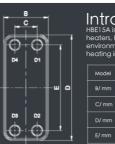
# **Evaporator**

### HBE12B Introduction HBE12B is usually been used for wall mounted space heaters heating water supply, low temperature environment testing equipment and domestic water heating in the regions of centralized heat-supply. Design temperature/ °C -196~225



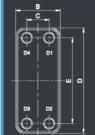






# Introduction HBE15A is usually been used for wall mounted space heaters, heating water supply, low temperature environment testing equipment and domestic water heating in the regions of centralized heat-supply.



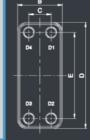




| 0          |                |          | Intro<br>HBE22A is un<br>heaters, he<br>environme<br>heating in | usuall<br>eatin<br>ent te |
|------------|----------------|----------|---|---------------------------|
|            |                |          | Model   | НВІ                       |
|            |                | -w a     | B/ mm   | 3                         |
|            |                |          | C/ mm   | 18                        |
| D3         | D2             |          | D/ mm   | 7:                        |
| lacksquare | 0              | ሥ,       | E/ mm   | 60                        |
| <br>()     | D2<br><b>♦</b> | <u> </u> | D/ mm   | 73                        |

| T I  |  | nt testing | equip | ment and domest<br>entralized heat-su | ic water   |
|------|--|------------|-------|---------------------------------------|------------|
|      | Model  | HBE22A     |       | Thickness/ mm                         | 11+2.72N   |
| -ш а | <del>                                     </del> | 315        |       | Weight/kg                             | 13+0.75N   |
|      | B/ mm  |            | l i   | Liquid holdup/ L                      | 0.22*(N-2) |
|      | C/mm   | 188        |       | Design pressure/ MPa                  | 3/4.5      |
|      | D/mm   | 735        | † [   | Max. Volume flow/ m³/h                | 100        |
|      | 57   |            |       | Design temperature/ 'C                | -196~225   |
| — ↓  | E/ mm  | 603        | Ιİ    | Cooling capacity/ Kw                  | 4~30       |
|      |  |            |       |                                       |            |






|   | heating water supply, low temperature envir<br>equipment and domestic water heating in the<br>centralized heat-supply. |          |  |                        |  |  |
|---|--|----------|--|------------------------|--|--|
|   | Model  | HBE22B   |  | Thickness/ mm          |  |  |
| q | B/ mm  |          |  | Weight/kg              |  |  |
|   |  | 370      |  | Liquid holdup/ L       |  |  |
|   | C/mm   | 118/95.5 |  | Design pressure/ MPa   |  |  |
|   | D/ mm  | 995      |  | Max. Volume flow/ m³/h |  |  |
|   |  | //-      |  | Design temperature/ 'C |  |  |
|   | E/mm   | 816/861  |  | Cooling capacity/ Kw   |  |  |
|   |  |          |  |                        |  |  |

Introduction


# **High pressure BPHE**

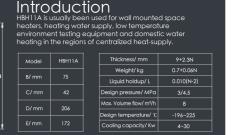




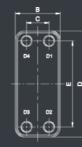



| Thickness/ mm                       | 9+2.3N     |
|-------------------------------------|------------|
| Weight/kg                           | 0.7+0.06N  |
| Liquid holdup/ L                    | 0.010(N-2) |
| Design pressure/ MPa                | 3/4.5v     |
| Max. Volume flow/ m³/h              |            |
| Design temperature/ ${\mathfrak C}$ | -196~225   |
| Cooling capacity/ Kw                | 4~30       |










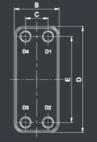


Introduction










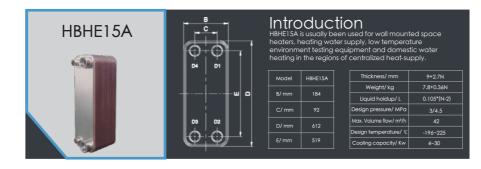
| Introduction  HBH128 is usually been used for wall mounted space heaters, heating water supply, low temperature environment testing equipment and domestic water heating in the regions of centralized heat-supply. |        |     |                        |             |  |  |
|---|--------|-----|------------------------|-------------|--|--|
| Model   | HBH12B |     | Thickness/ mm          | 9+2.3N      |  |  |
|   |        |     | Weight/kg              | 2.6+0.19N   |  |  |
| B/ mm   | 106    | 106 | Liquid holdup/L        | 0.051*(N-2) |  |  |
| C/mm  |        |     | Design pressure/ MPa   | 3/4.5       |  |  |
| D/mm 522  |        |     | Max. Volume flow/ m³/h |             |  |  |
| D/ IIIII  | 322    |     | Design temperature/ °C | -196~225    |  |  |
|   |        |     |                        |             |  |  |



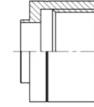
| <br> -<br> -<br> -<br> - |     | 7        | heaters, he<br>environme | usually be<br>eating wat<br>ent testing e | en used for w<br>er supply, lov<br>equipment a<br>s of centralize |
|--------------------------|-----|----------|--------------------------|---|---|
|                          | - 1 |          | Model                    | HBHE12B                                   | Thick   |
|                          | L   | <u></u>  | B/mm                     | 106                                       | We  |
|                          | T   | <b>"</b> | B/ 111111                | 106                                       | Liquic  |
|                          | - 1 |          | C/mm                     | 50  | Design p  |
| 3   0                    | 02  |          | D/mm                     | 522                                       | Max. Volu   |
| $\mathbf{x}_{\perp 2}$   | ЫL  |          |                          | - JA2                                     | Design te   |
| <i>Z</i>                 |     |          | E/ mm                    | 466                                       | Cooling   |

| one: Job is sudiffy been used not wall mindlined space ecaters, heating water supply, low temperature nvironment testing equipment and domestic water eating in the regions of centralized heat-supply. |            |     |                        |             |  |
|---|------------|-----|------------------------|-------------|--|
| Model   | HBHE12B    |     | Thickness/ mm          | 9+2.3N      |  |
| B/mm  | 106        |     | Weight/kg              | 2.6+0.19N   |  |
|   |            |     | Liquid holdup/ L       | 0.051*(N-2) |  |
| C/ mm   |            |     | Design pressure/ MPa   | 1/3         |  |
| D/ mm<br>E/ mm  | 522<br>466 | i l | Max. Volume flow/ m³/h | 18          |  |
|   |            |     | Design temperature/ 'C | -196~225    |  |
|   |            |     | Cooling capacity/ Kw   | 4~30        |  |





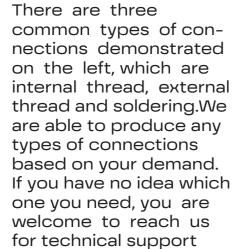






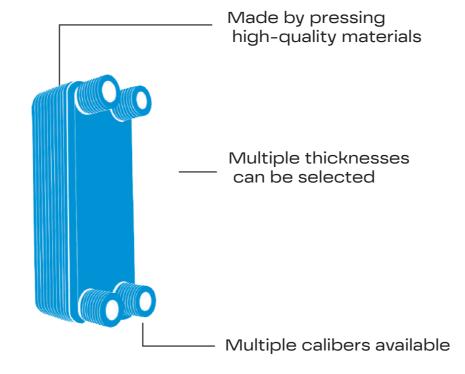


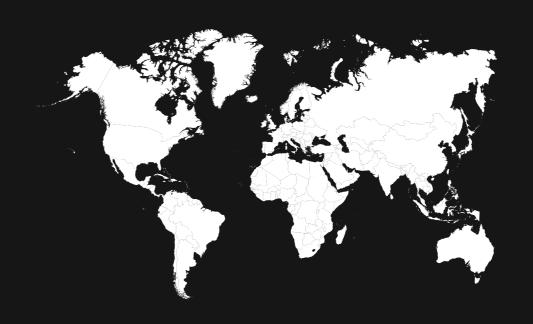




7/24.

**Connections** 





- (86) 10 84478229
- service@hfm-phe.com
- www.hofmann-heatexchanger.com
- B-306, Zhengdong International Building,
   Dongzhimen Inter St.Dongcheng District, Beijing